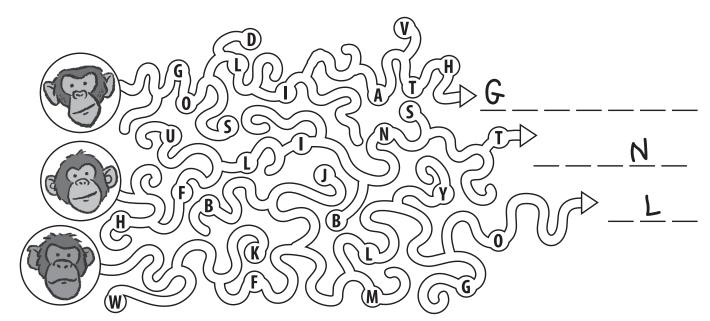


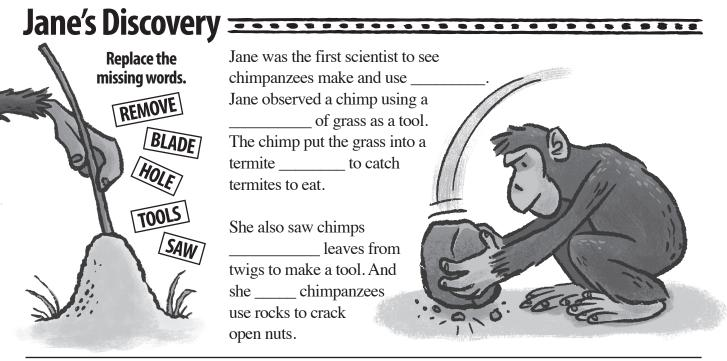
Name:

Naming the Animals

Before Jane, chimps were each given a number. Jane was different. She gave the chimps names based on their appearance or personalities. For example, she named the chimpanzee that first approached her David Greybeard because he had a gray chin.

Use the letters found on each correct path to discover the name Jane gave each chimpanzee.





Standards Link: Language Arts: Read a variety of genres (biography).



Name:




0

Do you know the answers to these questions? If not, find them on these activity pages!

1. Where did Jane dream of going when she was a child?

- 2. What is the name of Jane's favorite toy?
- 3. What did Jane see chimpanzees use?
- 4. What did chimpanzees use rocks for?
- 5. Name one of the books Jane love to read as a child.



Dr. Jane Goodall has spent much of her later years protecting chimpanzees and preserving the habitats of animals throughout the world.

She believes that everybody has the power to build a better world. The Jane Goodall Institute's Roots & Shoots program helps young people care for others and the planet. With a parent, visit **rootsandshoots.org.**

Standards Link: Science: Understand different life forms thrive in different habitats.

Standards Link: Reading Comprehension: Recall answers in text.

My Environment Scavenger Hunt

Look through the newspaper to find a picture or word:

- Of a tree or plant found in your community
- That describes the weather today
- Of a place where you can find nature in your community
- Of an animal you can find in your community

Standards Link: Science: There are different things living in different areas; identify weather.

Name:

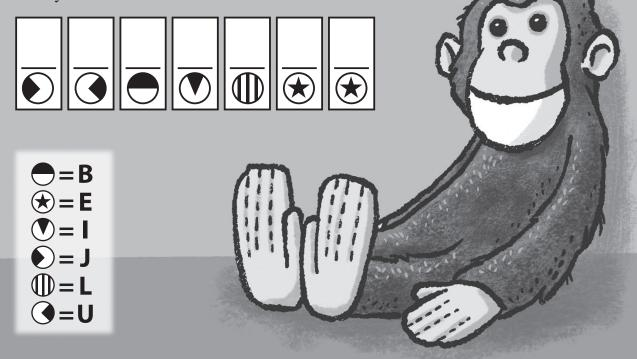
D

AUII

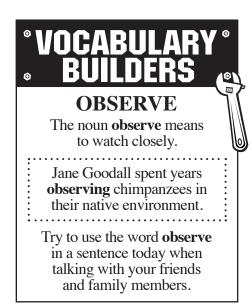





hen Jane was young, she had a favorite toy. It was a stuffed chimpanzee. Use the code to discover this toy's name.



Standards Link: Reading Comprehension: Follow simple written directions.







Observation Practice

Select a newspaper photo. Study the photo for one minute. In your mind, make a list of all the details you can observe in the photo. After one minute, cover the photo and write down all the details you remember.

Standards Link: Science: Make careful observations.



Kid Scoop Jumbo Word Search

D

<u>AUII</u>

Find the words by looking up, down, backwards, forwards, sideways and diagonally. Then see how many of these words you can find in today's newspaper.

CHILD CHIMPS DREAM EAT **FIRST GREY NEW NUMBER** ROCKS **SEE** TOOL **TRAVEL** TREE TRUE WILD

Е	R	Т	A	E	Μ	Q	Μ	Ι	V
L	D	Ο	Ζ	Т	R	A	V	E	L
Ι	L	С	С	W	0	Y	E	Т	А
С	Ι	N	Ι	K	L	0	D	R	Y
G	Η	X	E	V	S	W	L	E	D
R	С	Ι	J	W	E	E	Ι	В	E
E	K	Р	Μ	В	E	U	W	M	E
Y	Ζ	L	N	Р	K	R	Т	U	R
W	0	F	Ι	R	S	Т	Η	N	Т

Standards Link: Letter sequencing. Recognized identical words. Skim and scan reading. Recall spelling patterns.



THE AWARD-WINNING PRINT & ONLINE FAMILY FEATURE



0

D

.COTT

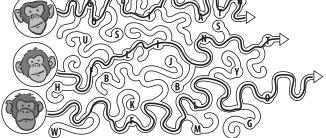
Page 1

It All Started with Reading Dr. Doolittle Tarzan

Arriving in Africa Tanzania

Page 2

Naming the Animals Goliath Flint Flo



Jane's Discovery

tools blade hole remove saw

Page 3

What do you know?

- 1. Africa
- 2. Jubilee
- 3. Tools
- 4. Cracking nuts 5. Tarzan
- 5. Tarzan

Page 4 Puzzler Jubilee Page 6

